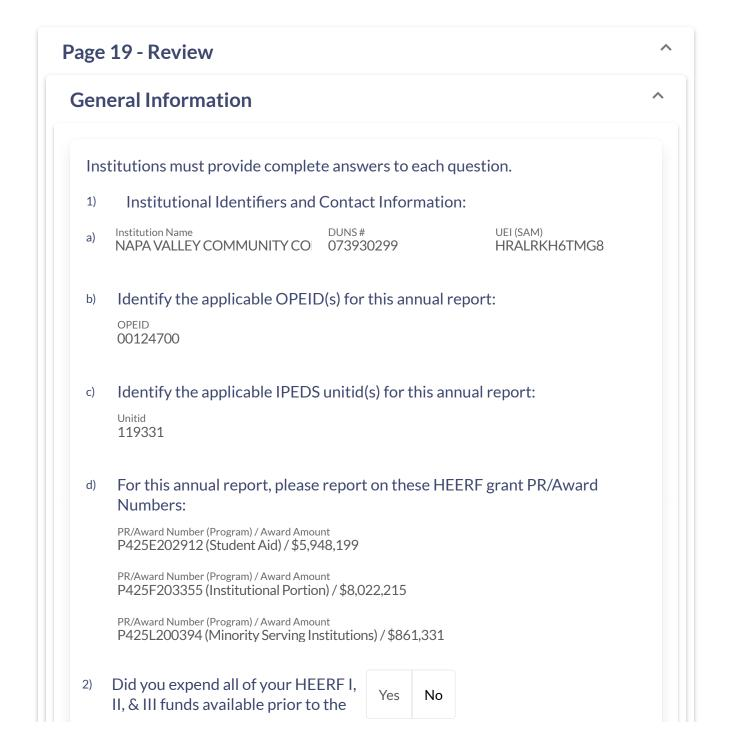


ESF / ESF Reporting / HEER - 073930299 - Year Three - Page 19 - Review

HEER

Recipient Reporting Data Collection - Year Three

Last Modified: patricia.morgan@napavalley.edu - 4/18/2023, 1:05:52 PM



end of the reporting period, making this your final annual report?

If your institution did not expend all available HEERF grant funds by the end of the reporting period, and will not have any HEERF expenditures to report after the current reporting period, please respond "YES" indicating that this will be your final annual report.

Websites

- Reporting on institution websites: 3)
 - HEERF quarterly reporting webpage URL:

Quarterly Reporting URL https://www.napavalley.edu/admissions-and-aid/financial-aid/cares-act-heerf.html

Student and Institutional Portion Reporting: Provide all active website URLs posted by your campus, or by the institution on behalf of your campus(es), as required by the public posting requirement from the May 13, 2021 notice in the Federal Register² for the student and institutional portion including any active URLs that provide archived information.³ Student and Institutional Portion URL

https://www.napavalley.edu/admissions-and-aid/financial-aid/cares-act-heerf.html

Student and Institutional Portion URL

https://www.napavalley.edu/admissions-and-aid/financial-aid/emergency-financial-assis

³Include active landing/portal page(s) for quarterly reporting webpage(s). In addition, report any active quarterly reporting webpage(s) not referenced or linked from landing or portal pages including those that were published prior to quarterly reporting guidance (https://www2.ed.gov/about/offices/list/ope /heerfquarterlyreport2022.pdf)

How Aid Helped

- 4) How has HEERF helped your institution and your students?
 - HEERF enabled my institution to continue offering planned programs (i.e., programs of study listed in our course catalog) that were at risk of discontinuation due to pandemic-related factors

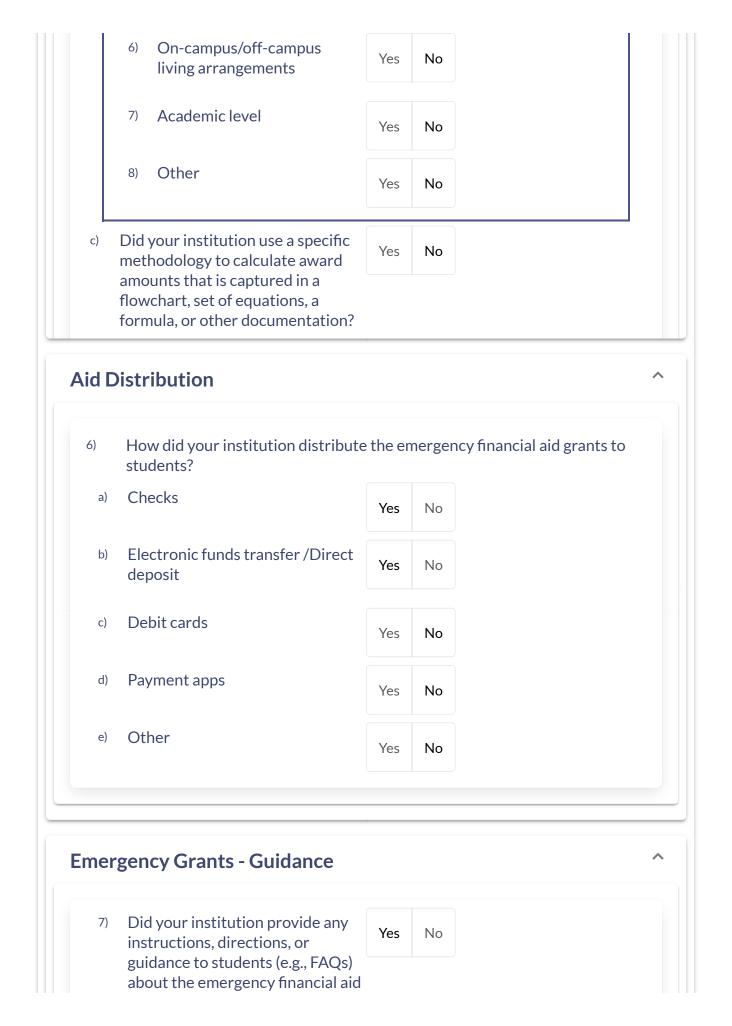
²See https://www.federalregister.gov/d/2021-10196

b)	HEERF en	•	nstitution	to keep	student net pr	ices sir	nilar to pre-
Stro	ngly disagree	Disagree	Neutral	Agree	Strongly agree	N/A	Unable to Determ
supp					es and is calculated b Irship aid (e.g., Pell gr		uition, fees, books, ol-based grants, merit
c)	HEERF ena	•			students enro net access	lled by	providing
Stro	ngly disagree	Disagree	Neutral	Agree	Strongly agree	N/A	Unable to Determ
	HEERF end risk of drop financial su		-	ndemic-r	elated factors	by pro	viding direct
d) Stro	risk of dro financial su ngly disagree HEERF ena	Disagree abled my instantions	Neutral nstitution	Agree to keep	Strongly agree faculty, staff, e	N/A mploye	Unable to Determ
Stro e)	risk of dro financial su ngly disagree HEERF ena contractor	Disagree abled my instantions	Neutral nstitution	Agree to keep	Strongly agree	N/A mploye	Unable to Determ
Stro e)	risk of drog financial su ngly disagree HEERF end contractor to pandem ngly disagree HEERF end	Disagree abled my in sacrelated Disagree	Neutral nstitution lary levels factors Neutral	Agree to keep who we Agree	Strongly agree faculty, staff, e ere at risk of ur	nploye nemplo	Unable to Determees, and yment due Unable to Determent

How did your institution determine which students received emergency financial aid grants to students and how much each student would receive? Please indicate if any of the following strategies were used at least once



	2) Did your application require students to submit supporting documentation of their needs or difficulty meeting expenses?	Yes	No		
)	Did you use any institutional administrative data (pre-existing	Yes	No		
	data that did not come from a HEERF-specific application form) in determining the amount of funds awarded to students?				
	i) Which of these student factors determination process?	did yo	u prioritiz	ze in the gra	ant
	1) Enrollment intensity (i.e., full- time/part-time status, number of credits the	Yes	No		
	student is taking, etc.)				
	2) Location (i.e., branch campus)	Yes	No		
	3) Pell Grant eligibility	Yes	No		
	4) FAFSA data elements	Yes	No		
	a) Which FAFSA data elemen	ts did	you use?		
	i) FAFSA Family Income	Yes	No		
	ii) Estimated Family Contribution	Yes	No		
	iii) Independent/Dependent status	Yes	No		
	5) On-campus/distance education status	Yes	No		



grants upon disbursement?

Upload PDF/MS Word document instructions, directions, or guidance. Include screenshots of relevant websites

The grantee has uploaded 1 file(s) in response to this question.

File Name	Size	Last Modified
22sp arefg grant award notification letter_redacted.pdf	354.3 KB	3/15/2023, 1:53:01 PM

Emergency Grants - Counts, Student, and Institution Funds

- ^
- 8) What percentage of students received emergency grants and how much did students receive in emergency grants by fund type and student type? Note: Institutions must provide complete answers to each question.
- a) Complete the following table:

When IPEDS definitions apply (categories labeled with "(IPEDS categories)" in the form), use the same category for each student that is used to report to IPEDS. For the second and third annual HEERF reports (reporting on calendar years 2021 and 2022 in early 2022 and early 2023 respectively), if a student is not reported to IPEDS, for example because they are not enrolled for credit in courses that could lead to an award, then report that student under "Students not categorized in IPEDS." In the fourth, and fifth annual HEERF reports "Students not categorized in IPEDS" will no longer be an option in the form and institutions will need to track all of their students (regardless of if they would be included in IPEDS enrollment counts) and categorize them using the IPEDS classification methodology

Emergency Financial Aid Grants Awarded to Students: Report only disbursements related to Emergency Financial Aid Grants including using those grants to satisfy outstanding accounts. Any disbursements unrelated to Emergency Financial Aid Grants should not be included in the reported expenditures

Number of Students

How many students were enrolled? (unduplicated count for the reporting period)

Number of Undergraduate 6 full-time 8 Pell grant recipients 9

565

Number of Undergraduate₆ full-time₈ Non-Pell grant recipients₁₀

544	er of Undergraduate ₆ part-time Pell grant recipients
Numb	er of Undergraduate ₆ part-time Non-Pell grant recipients
3,897	
Numb	er of Graduate full-time recipients
0	
Numb	er of Graduate part-time recipients
0	
Numb	er of Other ₇ recipients
0	
Total r	number of Students
6,277	
Hov	nber of HEERF Student Recipients – Emergency Grants to Students (unduplicate v many students received HEERF emergency financial aid grants? duplicated across all HEERF sections)
Numb	er of Undergraduate ₆ full-time ₈ Pell grant recipients ₉
434	
Numb	er of Undergraduate ₆ full-time ₈ Non-Pell grant recipients ₁₀
884	
Numb	er of Undergraduate ₆ part-time Pell grant recipients
381	

Numbe	r of Graduate full-time recipients
0	
Numbe	r of Graduate part-time recipients
0	
Numbe	r of Other ₇ recipients
0	
Total nu	umber of Students
3,690	
Wha Finar	F (a)(1) Student Aid Portion Amount Disbursed t was the amount disbursed directly to students as Emergency ncial Aid Grants? t disbursed to Undergraduate ₆ full-time ₈ Pell grant recipients ₉
Wha Finar	t was the amount disbursed directly to students as Emergency ncial Aid Grants? t disbursed to Undergraduate ₆ full-time ₈ Pell grant recipients ₉
Wha Finar Amoun \$253,75	t was the amount disbursed directly to students as Emergency ncial Aid Grants? t disbursed to Undergraduate ₆ full-time ₈ Pell grant recipients ₉
Wha Finar Amoun \$253,75	t was the amount disbursed directly to students as Emergency ncial Aid Grants? t disbursed to Undergraduate ₆ full-time ₈ Pell grant recipients ₉ 0.00 t disbursed to Undergraduate ₆ full-time ₈ Non-Pell grant recipients ₉
What Finar Amoun \$253,75 Amoun \$467,00	t was the amount disbursed directly to students as Emergency ncial Aid Grants? t disbursed to Undergraduate ₆ full-time ₈ Pell grant recipients ₉ 0.00 t disbursed to Undergraduate ₆ full-time ₈ Non-Pell grant recipients ₉
What Finar Amoun \$253,75 Amoun \$467,00	t was the amount disbursed directly to students as Emergency ncial Aid Grants? t disbursed to Undergraduate ₆ full-time ₈ Pell grant recipients ₉ 0.00 t disbursed to Undergraduate ₆ full-time ₈ Non-Pell grant recipients ₉ 0.00 t disbursed to Undergraduate ₆ part-time Pell grant recipients
What Finar Amoun \$253,75 Amoun \$467,00 Amoun \$198,25	t was the amount disbursed directly to students as Emergency ncial Aid Grants? t disbursed to Undergraduate ₆ full-time ₈ Pell grant recipients ₉ 0.00 t disbursed to Undergraduate ₆ full-time ₈ Non-Pell grant recipients ₉ 0.00 t disbursed to Undergraduate ₆ part-time Pell grant recipients
What Finar Amoun \$253,75 Amoun \$467,00 Amoun \$198,25	t was the amount disbursed directly to students as Emergency incial Aid Grants? It disbursed to Undergraduate full-time Pell grant recipients on the state of th
What Finar Amoun \$253,75 Amoun \$467,00 Amoun \$198,25 Amoun \$764,60	t was the amount disbursed directly to students as Emergency incial Aid Grants? It disbursed to Undergraduate full-time Pell grant recipients on the state of th

9 of 32

Amount disbursed to Graduate part-time recipients

\$0.00

Amount disbursed to Other₇ recipients

\$0.00

Total amount disbursed to Students

\$1,683,601.00

HEERF (a)(1) Student Aid Portion Amount Disbursed

What was the amount of Emergency Financial Aid Grants applied to satisfy student's outstanding account balance upon receiving affirmative written consent from students to do so?

If funds were not used for this purpose, report \$0. Include only amounts that benefited students who directly received Emergency Financial Aid Grants.

Amount disbursed to Undergraduate 6 full-time 8 Pell grant recipients 9

\$4,567.00

Amount disbursed to $Undergraduate_6$ full-time₈ Non-Pell grant recipients₁₀

\$5,876.55

Amount disbursed to Undergraduate 6 part-time Pell grant recipients

\$17,148.14

Amount disbursed to Undergraduate₆ part-time Non-Pell grant recipients

\$33,688.05

Amount disbursed to Graduate full-time recipients

\$0.00

\$0.00	
Amount	disbursed to Other ₇ recipients
\$0.00	
Total am	ount disbursed to Students
\$61,279.7	4
What	(a)(1) Institutional Portion Amount Disbursed was the amount disbursed directly to students as Emergency cial Aid Grants?
Amount	disbursed to Undergraduate ₆ full-time ₈ Pell grant recipients ₉
\$0.00	
Amount \$0.00	disbursed to Undergraduate $_6$ full-time $_8$ Non-Pell grant recipients $_1$
Amount \$0.00	disbursed to Undergraduate ₆ part-time Pell grant recipients
Amount \$0.00	disbursed to Undergraduate ₆ part-time Non-Pell grant recipients
	disbursed to Graduate full-time recipients
Amount	
Amount \$0.00	
\$0.00	disbursed to Graduate part-time recipients

\$0.00 Total amount disbursed to Students \$0.00 HEERF (a)(1) Institutional Portion Amount Disbursed What was the amount of Emergency Financial Aid Grants applied to satisfy student's outstanding account balances upon receiving affirmative written consent from students to do so? If funds were not used for this purpose, report \$0. Include only amounts that benefited students who directly received Emergency Financial Aid Grants. If funds were used to discharge account balances as lost revenue using institutional funds without affirmative written consent, do not report here, report in 9b as unpaid student accounts receivable or other student account debts. Amount disbursed to Undergraduate full-time Pell grant recipients \$0.00 Amount disbursed to Undergraduate full-time Non-Pell grant recipients 10 \$0.00 Amount disbursed to Undergraduate 6 part-time Pell grant recipients \$0.00 Amount disbursed to Undergraduate₆ part-time Non-Pell grant recipients \$0.00 Amount disbursed to Graduate full-time recipients

\$0.00

Amount disbursed to Graduate part-time recipients

\$0.00

Amount disbursed to Other 7 recipients

\$0.00

Total amount disbursed to Students

\$0.00

⁶For students in both undergraduate and graduate categories, classify as a graduate student. ⁷Students that are not considered undergraduate or graduate students, for example, non-credit students.

Emergency Grants - (a)(2), (a)(3), and (a)(4) Funds

Note: Institutions must provide complete answers to each question.

Emergency Grants - Min/Max, Calculated Totals, and Averages

Emergency Grants - Title IV

- What percentage of students received emergency grants and how much did students receive in emergency grants by fund type and student type?
- Among the students enrolled in your institution, how many were NOT Title IV eligible throughout their enrollment during the reporting period?

 Enrolled Students Not Eligible
 4.507

Based on the Department's Final Regulations issued on May 14, 2021 (86 FR 26608, available at https://www.federalregister.gov/d/2021-10190), students are not required to be eligible for Title IV student financial aid in order to receive HEERF emergency financial aid grants. Title IV eligibility for this question is based on the number of students for whom the institution has received an Institutional Student Information Record (ISIR) plus the number of students who completed any alternative form developed by the institution. In reporting these data, students should be classified as Title IV eligible if they were determined to be Title IV eligible at any point during the reporting period.

The percentage of students enrolled in your institution who were NOT Title IV eligible throughout their enrollment during the reporting period is

Percentage of Enrolled Students Not Eligible 71.80%

c) Among students who received emergency financial aid grants, how many were NOT Title IV eligible throughout their enrollment during the reporting period?

Students Not Eligible Who Received Grants 2.787

The percentage of students who received emergency financial aid grants who were not Title IV eligible throughout their enrollment during the reporting period is

Percentage of Students Not Eligible Who Received Grants
75.53%

Emergency Grants - Race/Ethnicity

- ^
- 8) What percentage of students received emergency grants and how much did students receive in emergency grants by fund type and student type?

 Note: Institutions must provide complete answers to each question.
- d) What number of students were enrolled, what number received emergency grants, and how much grant aid did the students receive by IPEDS race/ethnicity categories?

American Indian or Alaska Native

Enrolled student count (unduplicated)

12

Number of students who received at least one Emergency Financial Aid Grant (unduplicated)

5

What was the total amount of Emergency Financial Aid Grants disbursed to students through all HEERF funds?

\$2,250.00

Average HEERF Amount Awarded

\$450.00

Asian

Enrolled student count (unduplicated)

245

Number of students who received at least one Emergency Financial Aid Grant (unduplicated)

172

What was the total amount of Emergency Financial Aid Grants disbursed to students through all HEERF funds?

\$80,708.00

Average HEERF Amount Awarded

\$469.23

Black or African American

Enrolled student count (unduplicated)

285

Number of students who received at least one Emergency Financial Aid Grant (unduplicated)

191

What was the total amount of Emergency Financial Aid Grants disbursed to students through all HEERF funds?

\$ 103,345.17

Average HEERF Amount Awarded

\$541.07

Hispanic/Latino

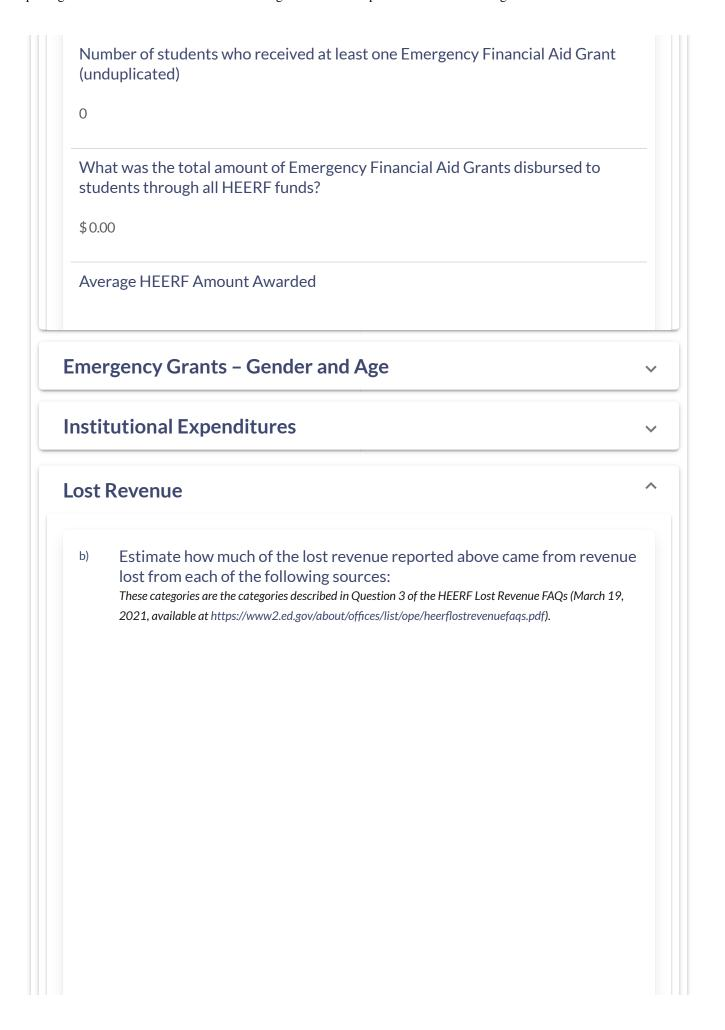
Enrolled student count (unduplicated)

2,614

Number of students who received at least one Emergency Financial Aid Grant (unduplicated) 1,580 What was the total amount of Emergency Financial Aid Grants disbursed to students through all HEERF funds? \$776,785.00 Average HEERF Amount Awarded \$491.64 Native Hawaiian or Other Pacific Islander Enrolled student count (unduplicated) 606 Number of students who received at least one Emergency Financial Aid Grant (unduplicated) 398 What was the total amount of Emergency Financial Aid Grants disbursed to students through all HEERF funds? \$196,849.00 Average HEERF Amount Awarded \$494.60 White Enrolled student count (unduplicated) 1,521

Number of students who received at least one Emergency Financial Aid Grant (unduplicated)
819
What was the total amount of Emergency Financial Aid Grants disbursed to students through all HEERF funds?
\$ 345,283.55
Average HEERF Amount Awarded
\$421.59
Two or more races
Enrolled student count (unduplicated)
296
Number of students who received at least one Emergency Financial Aid Grant (unduplicated)
204
What was the total amount of Emergency Financial Aid Grants disbursed to students through all HEERF funds?
\$ 100,989.00
Average HEERF Amount Awarded
\$495.04
Race/ethnicity unknown
Enrolled student count (unduplicated)
508

Number of students who received at least one Emergency Financial Aid Grant (unduplicated) 91 What was the total amount of Emergency Financial Aid Grants disbursed to students through all HEERF funds? \$35,284.00 Average HEERF Amount Awarded \$387.74 Nonresident alien Enrolled student count (unduplicated) 190 Number of students who received at least one Emergency Financial Aid Grant (unduplicated) 119 What was the total amount of Emergency Financial Aid Grants disbursed to students through all HEERF funds? \$59,446.00 Average HEERF Amount Awarded \$499.55 Students not categorized in IPEDS Enrolled student count (unduplicated) 0



Academic Resources

Estimated Amount \$ 0.00

Unpaid student accounts receivable or

receivable of other student account debts (including tuition, fees, and institutional charges)

Estimated Amount \$ 0.00

Room and board

Estimated Amount \$ 0.00

Enrollment declines, including reduced tuition, fees, and institutional charges

Estimated Amount \$ 1,335,158.36

Supported research

Estimated Amount \$ 0.00

Summer terms and camps

Estimated Amount \$ 0.00

Auxiliary services sources

Estimated Amount \$ 0.00

Cancelled ancillary events

Estimated Amount \$ 0.00

Disruption of food service

Estimated Amount \$ 0.00

Dormitory services

Estimated Amount \$ 0.00

Childcare services

Estimated Amount \$ 0.00

Use of facilities or venues,

including external events

such as
weddings,
receptions, or
conferences
(other than
facilities
associated with
sectarian
instruction or
religious
worship)

Estimated Amount \$0.00

Bookstore revenue

Estimated Amount \$ 0.00

Parking revenue

Lease revenue

Royalties

Other operating revenue

Estimated Amount \$268,904.46

Estimated Amount \$36,477.30

Estimated Amount \$ 0.00

Estimated Amount \$ 0.00

Enrollment - Academic

10) Provide the unduplicated count of students who were enrolled at least once as a degree/certificate seeking student within the reporting period and their enrollment status at the end reporting period. The three statuses (completed, withdrawn, and still enrolled) need to add up to the total number of students enrolled.

Enrollment status for all degree/certificate-seeking stu...

a) Complete the following table for the applicable reporting period

Academic level

UNDERGRADUATE STUDENTS

For students in both undergraduate and graduate categories, classify as a graduate student

Number of degree/certificate seeking students

Degree/Cert Seeking Students 4,148

Number of degree/cert. seeking students who completed a program at your institution

Students Completed 442

Number of degree/cert. seeking students who did not complete but were still enrolled at your institution

Students Did Not Complete 2,406

Number of degree/cert. seeking students who did not complete and withdrew from your institution

Students Withdrew 1,300

Academic level

GRADUATE STUDENTS

For students in both undergraduate and graduate categories, classify as a graduate student

Number of degree/certificate seeking students

Degree/Cert Seeking Students

Number of degree/cert. seeking students who completed a program at your institution

Students Completed ()

Number of degree/cert. seeking students who did not complete but were still enrolled at your institution

Students Did Not Complete Ω

Number of degree/cert. seeking students who did not complete and withdrew from your institution

Students Withdrew 0

Pell grant status (undergraduates only)

PELL GRANT RECIPIENTS

Designate the student as a Pell grant recipient if the student was a Pell grant recipient at any time within the applicable reporting period

Number of degree/certificate seeking students

 $\begin{array}{l} \text{Degree/Cert Seeking Students} \\ 870 \end{array}$

Number of degree/cert. seeking students who completed a program at your institution

Students Completed 106

Number of degree/cert. seeking students who did not complete but were still enrolled at your institution

Students Did Not Complete 597

Number of degree/cert. seeking students who did not complete and withdrew from your institution

Students Withdrew 167

Pell grant status (undergraduates only)

NON-PELL GRANT RECIPIENTS

Designate the student as a Pell grant recipient if the student was a Pell grant recipient at any time within the applicable reporting period

Number of degree/certificate seeking students

Degree/Cert Seeking Students 3,278

Number of degree/cert. seeking students who completed a program at your institution

Students Completed 336

Number of degree/cert. seeking students who did not complete but were still enrolled at your institution

Students Did Not Complete 1.809

Number of degree/cert. seeking students who did not complete and withdrew from your institution

Students Withdrew 1.133

Enrollment intensity PART-TIME

For students who had multiple enrollment intensities, classify as full-time

Number of degree/certificate seeking students

Degree/Cert Seeking Students 2,312

Number of degree/certificate seeking students who completed a program at your institution

Students Completed 179

Number of degree/certificate seeking students who did not complete but were still enrolled at your institution (i.e., last enrollment record at the end of the reporting period is not a withdraw record)

Students Did Not Complete 1,112

Number of degree/certificate seeking students who did not complete and withdrew from your institution (i.e., no completion record and the last enrollment record at the end of the reporting period is a withdraw record)

Students Withdrew 1,021

Enrollment intensity FULL-TIME

For students who had multiple enrollment intensities, classify as full-time

Number of degree/certificate seeking students

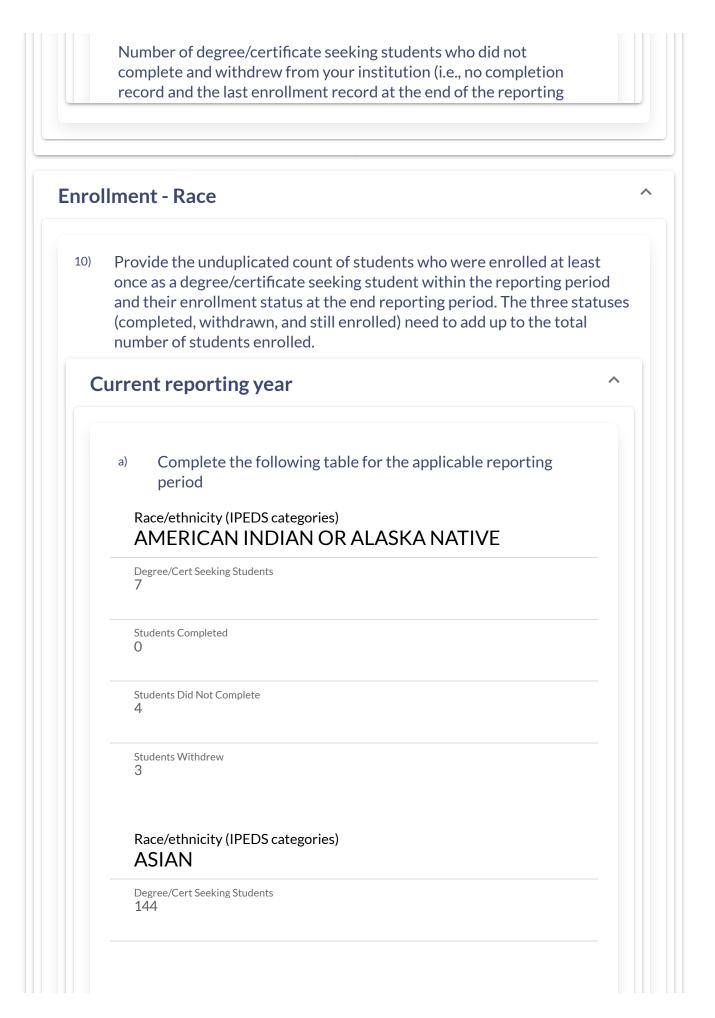
 $\begin{array}{l} {\sf Degree/Cert \, Seeking \, Students} \\ {\sf 1,836} \end{array}$

Number of degree/certificate seeking students who completed a program at your institution

Students Completed 263

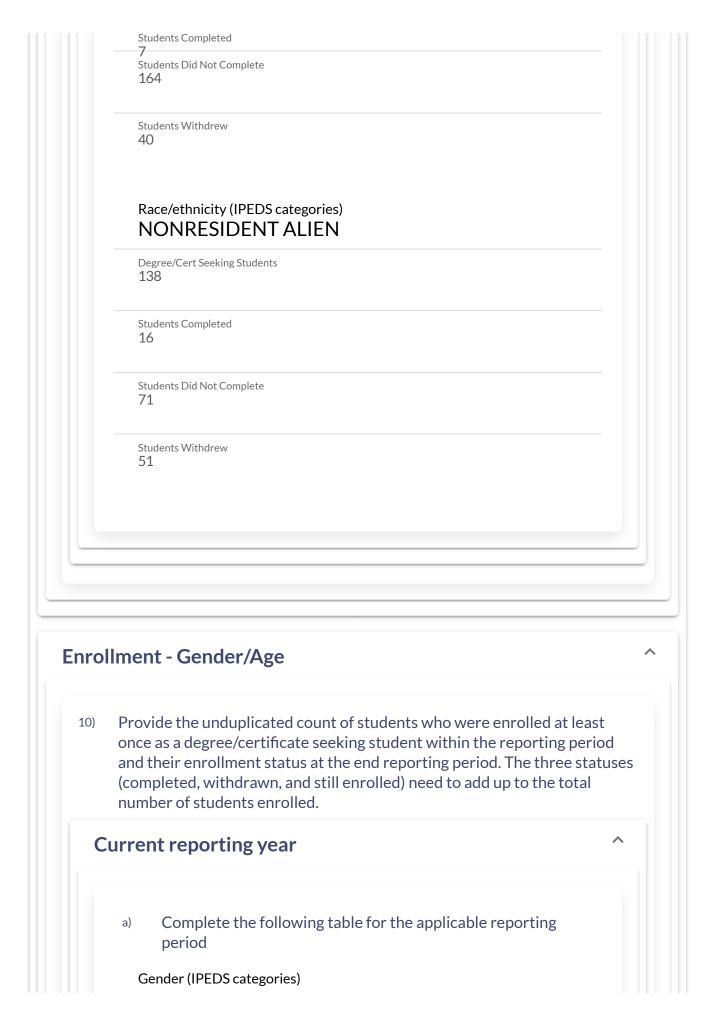
Number of degree/certificate seeking students who did not complete but were still enrolled at your institution (i.e., last enrollment record at the end of the reporting period is not a withdraw record)

Students Did Not Complete 1,294



85	Did Not Complete
Students 38	Withdrew
BLAC Degree/C	thnicity (IPEDS categories) CK OR AFRICAN AMERICAN ert Seeking Students
225	
Students 24	Completed
Students 124	Did Not Complete
	Withdrew
77 Race/e	thnicity (IPEDS categories)
Race/e HISP	thnicity (IPEDS categories) ANIC/LATINO Fert Seeking Students
Race/e HISP Degree/C 1,882	ANIC/LATINO
Race/e HISP Degree/C 1,882 Students 207	ANIC/LATINO Fort Seeking Students
Race/e HISP Degree/C 1,882 Students 207 Students 1,138	ANIC/LATINO Fiert Seeking Students Completed
Race/e HISP Degree/C 1,882 Students 207 Students 1,138 Students 537	ANIC/LATINO Fort Seeking Students Completed Did Not Complete

60 Students I 269	Did Not Complete	
Students \	Vithdrew	
Race/et	hnicity (IPEDS categories) ΓΕ	
Degree/Co 871	ert Seeking Students	
Students (Completed	
Students [449	Did Not Complete	
Students \ 335 Race/et		
335 Race/et TWO	hnicity (IPEDS categories) OR MORE RACES ert Seeking Students	
Race/et TWO Degree/Co 207	hnicity (IPEDS categories) OR MORE RACES	
Race/et TWO Degree/Co 207	hnicity (IPEDS categories) OR MORE RACES ert Seeking Students	
Race/et TWO Degree/Co 207 Students C	hnicity (IPEDS categories) OR MORE RACES ert Seeking Students Completed Did Not Complete	
Race/et TWO Degree/Co 207 Students C 20 Students I 102 Students V 85	hnicity (IPEDS categories) OR MORE RACES ert Seeking Students Completed Did Not Complete	



WOMEN

Number of degree/certificate seeking students

Degree/Cert Seeking Students 2,474

Number of degree/certificate seeking students who completed a program at your institution

Students Completed 289

Number of degree/certificate seeking students who did not complete but were still enrolled at your institution (i.e., last enrollment record at the end of the reporting period is not a withdraw record)

Students Did Not Complete 1,394

Number of degree/certificate seeking students who did not complete and withdrew from your institution (i.e., no completion record and the last enrollment record at the end of the reporting period is a withdraw record)

Students Withdrew 791

Gender (IPEDS categories)

MEN

Number of degree/certificate seeking students

Degree/Cert Seeking Students 1,674

Number of degree/certificate seeking students who completed a program at your institution

Students Completed 153

Number of degree/certificate seeking students who did not complete but were still enrolled at your institution (i.e., last enrollment record at the end of the reporting period is not a withdraw record)

Students Did Not Complete 1,012

Number of degree/certificate seeking students who did not complete and withdrew from your institution (i.e., no completion record and the last enrollment record at the end of the reporting period is a withdraw record)

Students Withdrew 509

Age (IPEDS categories) AGES 25 AND OLDER

Number of degree/certificate seeking students

Degree/Cert Seeking Students 1,296

Number of degree/certificate seeking students who completed a program at your institution

Students Completed 162

Number of degree/certificate seeking students who did not complete but were still enrolled at your institution (i.e., last enrollment record at the end of the reporting period is not a withdraw record)

Students Did Not Complete 615

Number of degree/certificate seeking students who did not complete and withdrew from your institution (i.e., no completion record and the last enrollment record at the end of the reporting period is a withdraw record)

Students Withdrew 519

Age (IPEDS categories) AGES 24 AND YOUNGER

Number of degree/certificate seeking students

Degree/Cert Seeking Students 2,852

Number of degree/certificate seeking students who completed a program at your institution

Students Completed 280

Number of degree/certificate seeking students who did not complete but were still enrolled at your institution (i.e., last enrollment record at the end of the reporting period is not a withdraw record)

Students Did Not Complete 1,791

Number of degree/certificate seeking students who did not complete and withdrew from your institution (i.e., no completion record and the last enrollment record at the end of the reporting period is a withdraw record)

Students Withdrew 781

Age (IPEDS categories)

AGE NOT AVAILABLE IN ADMINISTRATIVE RECORDS (E.G., IPEDS, FAFSA, ETC.)

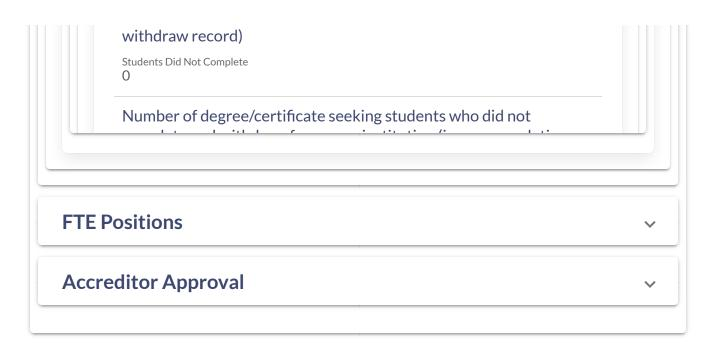
Number of degree/certificate seeking students

Degree/Cert Seeking Students

Number of degree/certificate seeking students who completed a program at your institution

Students Completed Ω

Number of degree/certificate seeking students who did not complete but were still enrolled at your institution (i.e., last enrollment record at the end of the reporting period is not a



Website Policies | API Documentation | Glossary | About the Data | Grantee Help | Data Download ED.gov